By the People

What's Next California? (WNC)

- State-wide Deliberative Poll
 - Torrance, CA
 - June 24-26, 2011
 - 412 registered voters participated (93% attendance!)
 - Topics: Initiative Process, Legislative
 Representation, State/Local Reform, Taxation

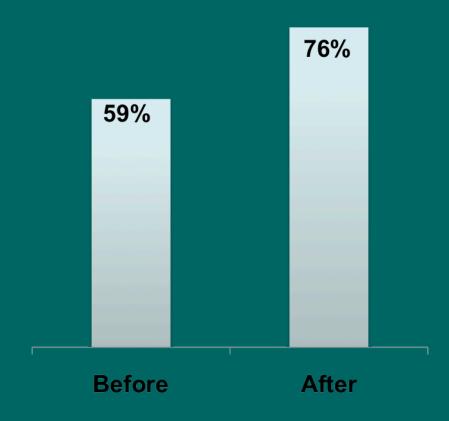
WNC - Representativeness

- Demographic Representativeness
 - Participants vs. Comparison Group (Non-Participants)
 - No significant differences: gender, age, education level, employment status, marital status, ethnicity, political ideology, party affiliation, and region.
 - Significant differences: annual household income and religious service attendance

WNC – Initiative Process

 Creating a formal review process to allow an initiative's proponents to amend an initiative following public input

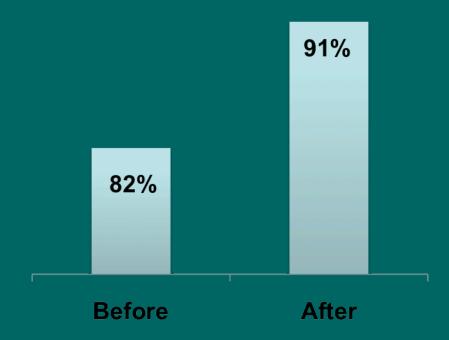
Support Increased – 17%



WNC – Initiative Process

 Publishing the top five contributors for and against each ballot measure in the ballot pamphlet

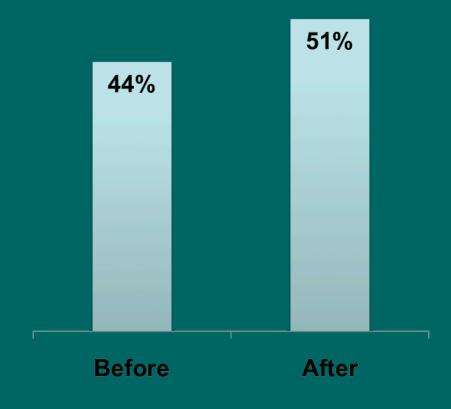
Support Increased – 9%



WNC – Initiative Process

 Allowing the legislature to amend an initiative that has already passed, subject to a public review and the agreement of the initiative's proponents

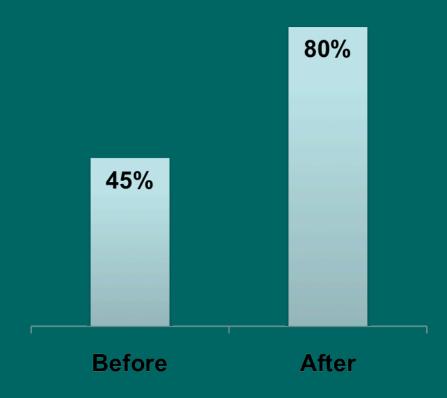
Opposition Increased – 7%



WNC - Legislative Representation

Support Increased – 35%

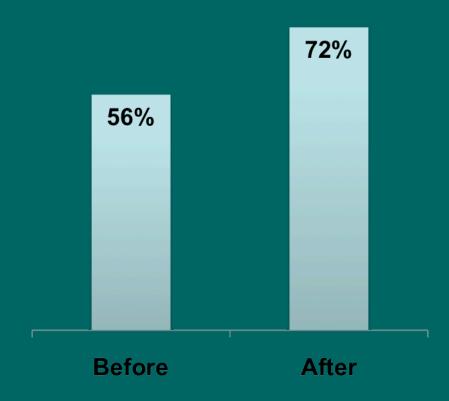
 Lengthening Assembly terms from 2 years to 4 and Senate terms from 4 years to 6"



WNC –Legislative Representation

Support Increased 16%

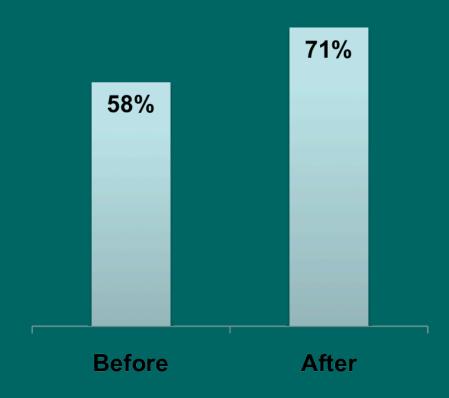
 Requiring the Governor and the Legislature to adopt two year instead of one-year budgets



WNC – Legislative Representation

Support Increased -13%

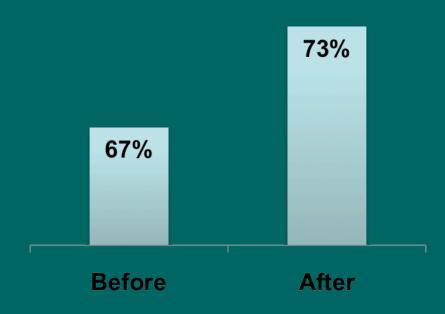
 Each legislator should represent fewer people, even if that means that the Legislature contains more Legislators



WNC - State/Local Relations

Support Increased – 6%

 Transferring from the state to local governments control and financing of services provided at the local level and requiring minimum standards for delivering them



Proposal	Before Discussion	After Discussion
Establish clear goals for government programs, assess and report on progress toward them at least once every ten years.	86%	90%*
Require the Governor and the Legislature to adopt two-year instead of one-year budgets.	56%	72%*
Require the Governor and the Legislature to publish three and five year budget projections prior to the budget vote each year.	80%	83%*
Transfer from the state to local governments control and financing of services provided at the local level and require minimum standards for delivering them.	67%	73%*
Require state and local governments to identify policy goals and publish progress toward meeting them.	89%	92%*
Require legislation creating new programs or tax cuts costing \$25 million or more to indicate how they will be paid for.	84%	88%*

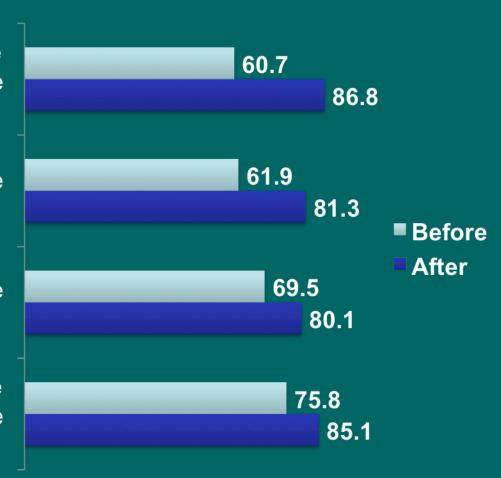
WNC - Knowledge

How large a majority of the State Legislature is needed to increase taxes?

How large a majority of the Legislature is needed to approve a proposed constitutional amendment?

How about the California State Assembly?

Which political party holds the majority in the California State Senate?



WNC - Knowledge

Governor's recent budget proposal, largest single share of spending goes to...?

On average, which state has the highest total tax burden?

Which state has the most residents per member of the state legislature?

Ballot measures can be signed by...



WNC - Event Evaluation

