

Today



- Vision study and context
- The Long List
- The Limited List
- And The Short List
- Next Steps

BART Vision

BART Vision Purpose



How to support the region's vision?


- Sketch out projects
- Engage others
- Consider the trade-offs
- Advise the Board



Key Capital Priorities



- 1) Big 3 Essential Investments
 - a) Railcars
 - b) Hayward Maintenance Complex
 - c) Train Control System Modernization
- State of Good Repair
- Capacity
- 4) Stations Program
- 5) Expansion
 - a) Infill Stations
 - b) New Corridors



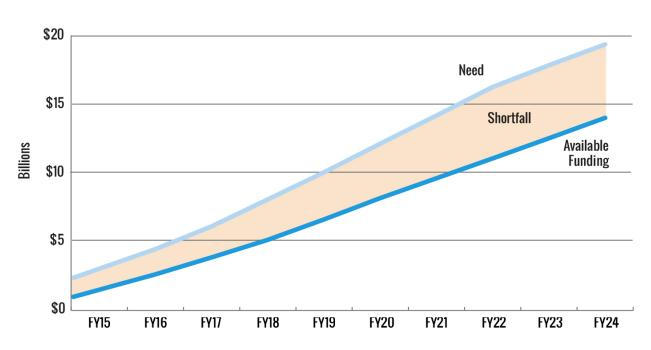
Context





Cumulative Financial Outlook





Operating:

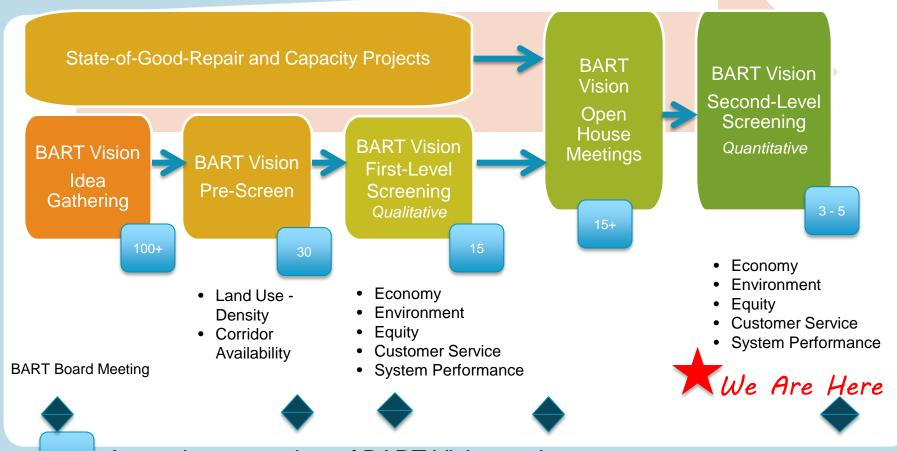
- ~\$500M deficit
- 5% of total operating uses

Capital:

- ~\$4.8B shortfall
- 50% of total need
- Near-term needs greatest

Process Flow

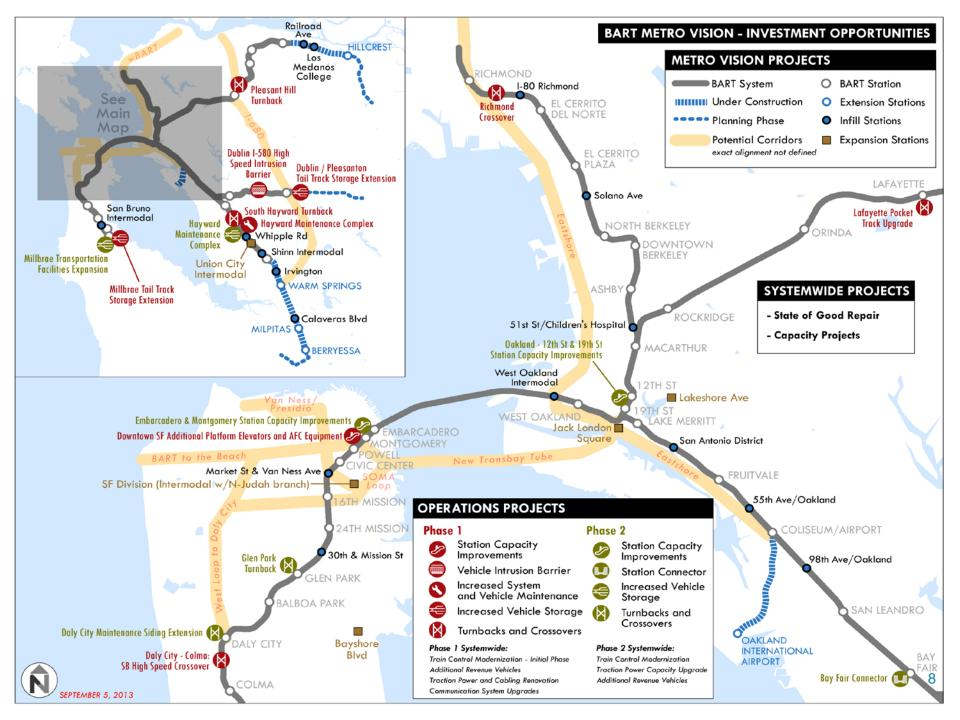




Goals and Objectives



 Economy Access to jobs Access to housing 	10%
 Environment Regional land use vision Air quality benefits 	10%
 Equity Keep BART affordable Equitable service 	10%
 Customer Service System reliability Connect BART Crowding and throughput 	35%
 System Performance Cost-effective system improvements System flexibility Deliverable projects 	35%



First-Level Screening Results

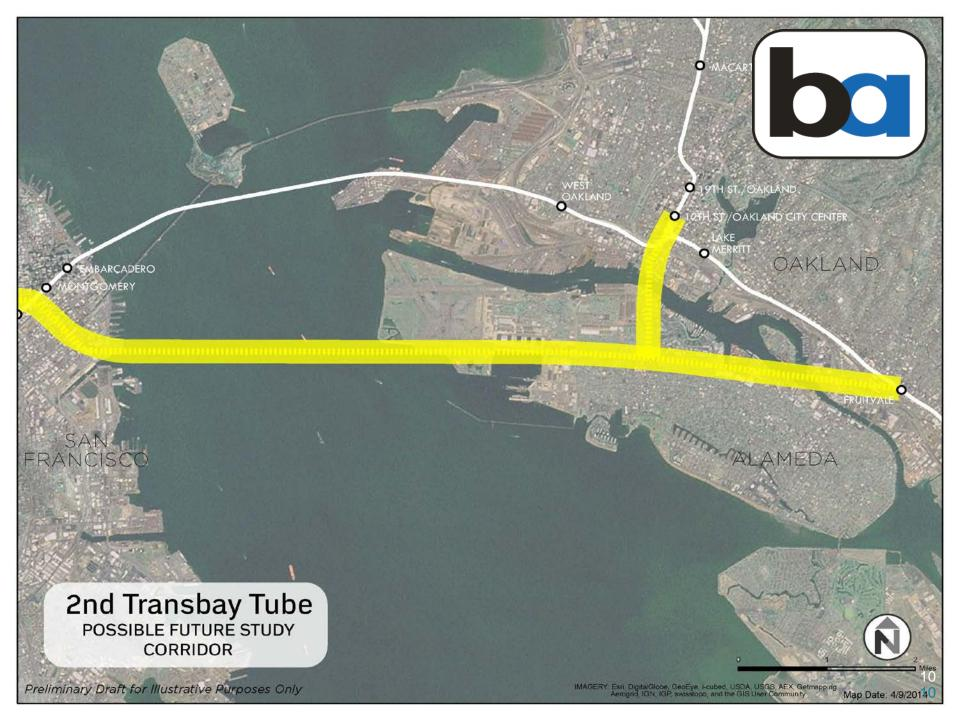
	"The Limited List"		
Corridoro		Infill Ctations	

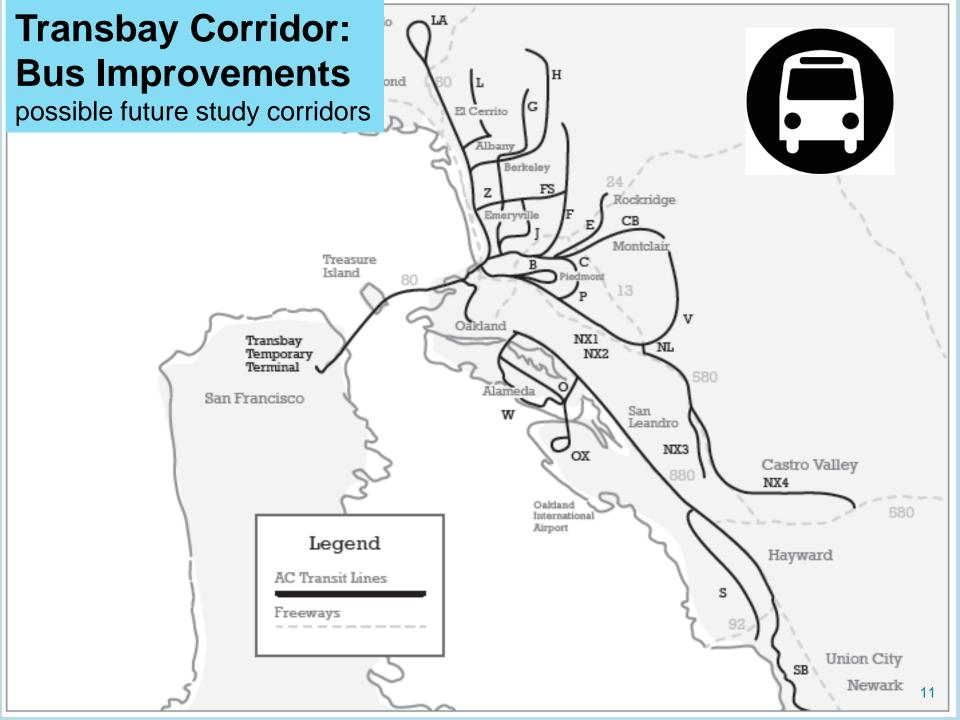
Co	rri	d	OI	rs

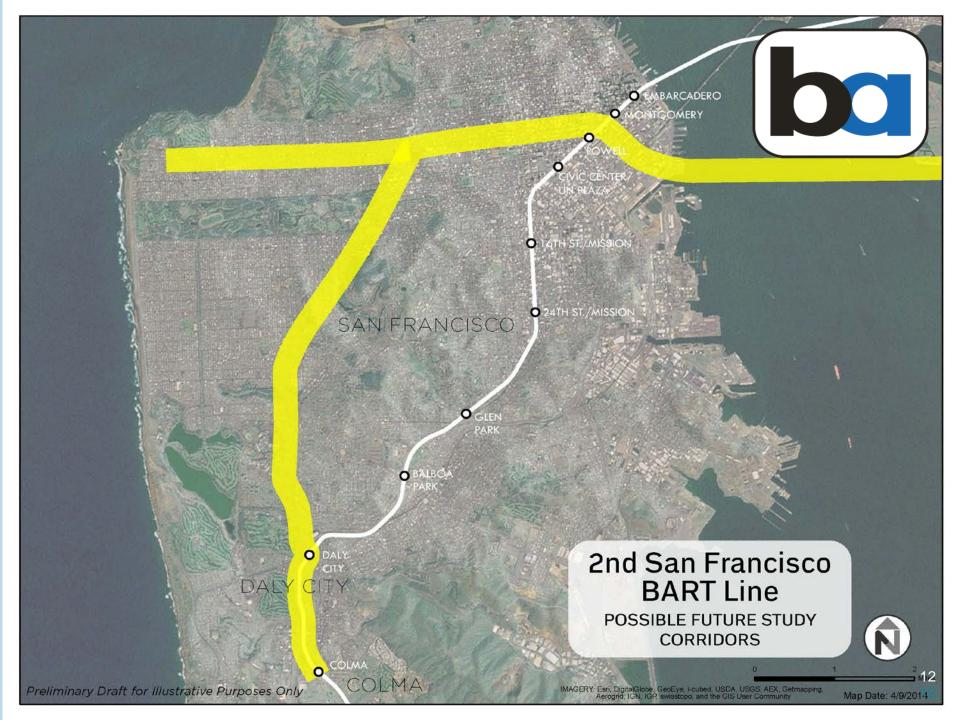
- 1. Transbay
 - Second Transbay Tube
 - Transbay Bus improvements
- 2. Western SF (BART)
 - Western Addition Richmond District
 - Western Addition UCSF 19th Ave Daly City
- 3. Livermore I-580 (BART)
- 4. eBART Phase 2 (DMU)
- 5. I-680 (BRT)
- 6. wBART I-80 (BART)
- 7. Eastshore/Capitol Corridor Overlay (DMU)

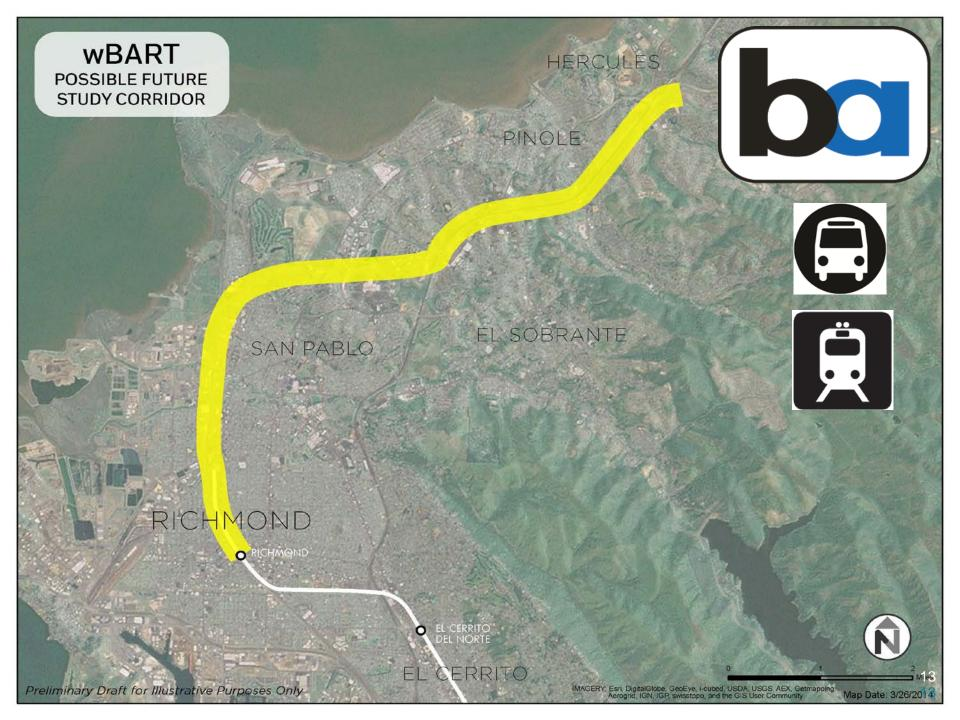
- 1. Irvington
- 2. SF 30th Street

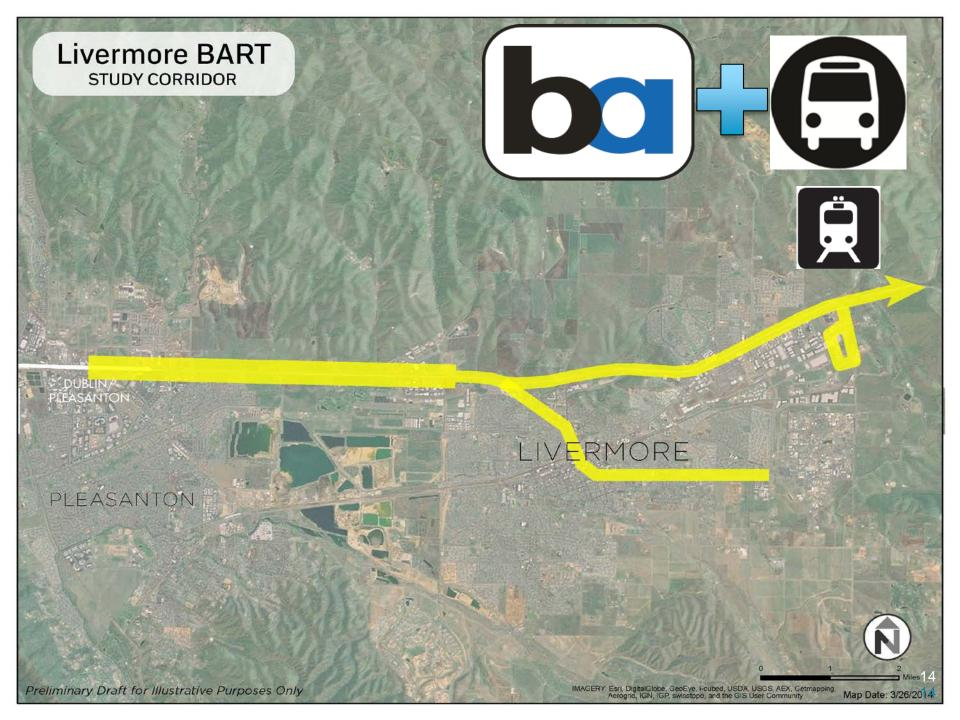
- 3. Richmond I-80 Transfer
- 4. Oakland Children's Hospital
- Oakland San Antonio
- 6. Oakland 55th Avenue
- 7. Oakland 98th Avenue

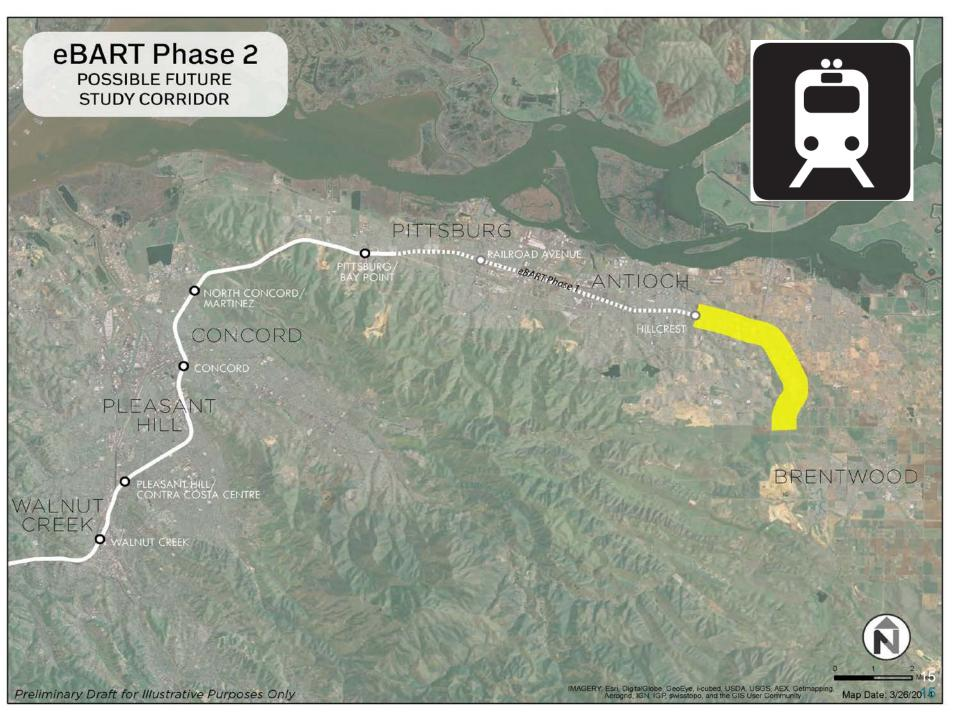


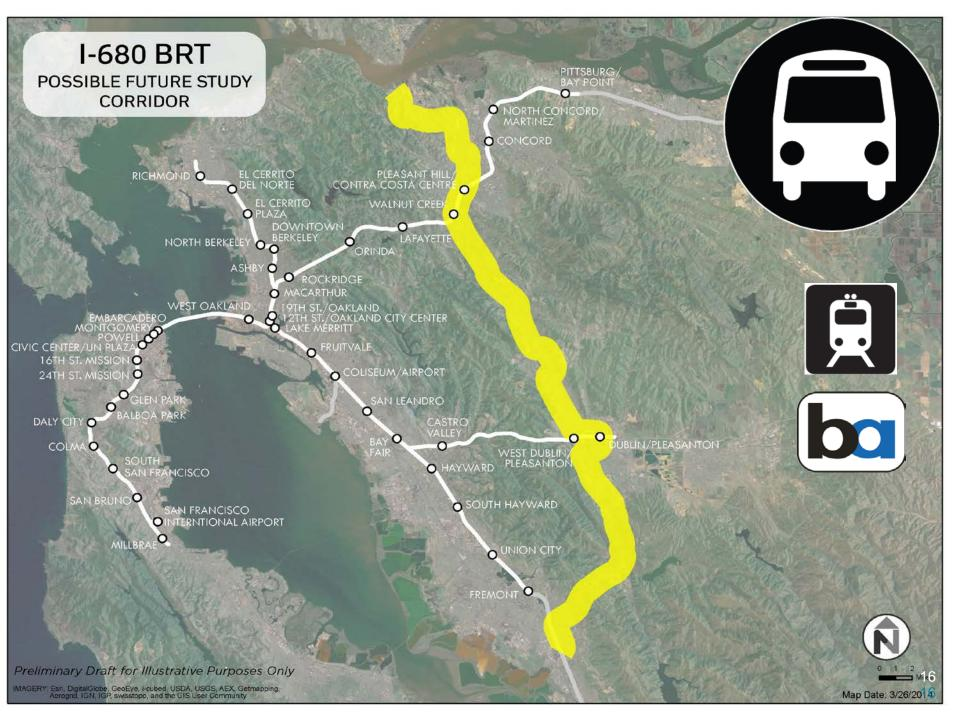


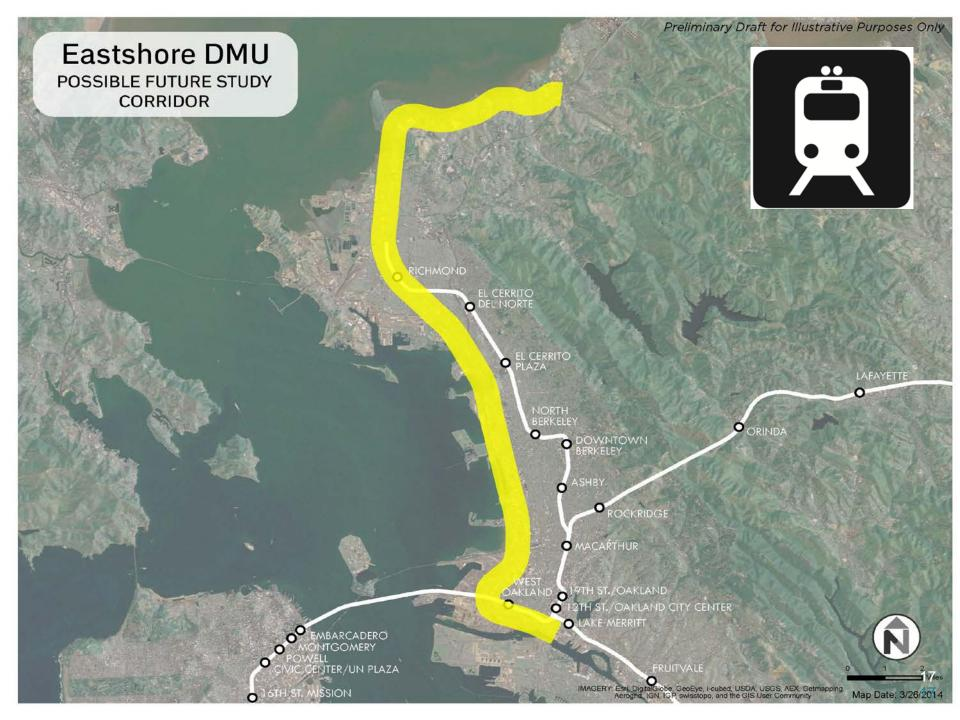


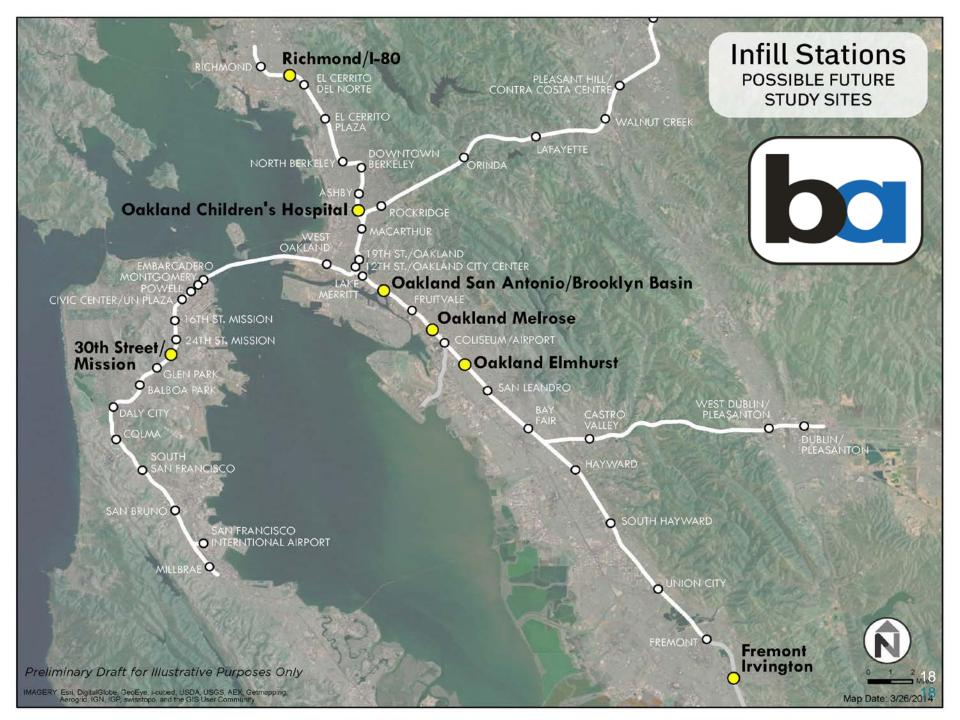






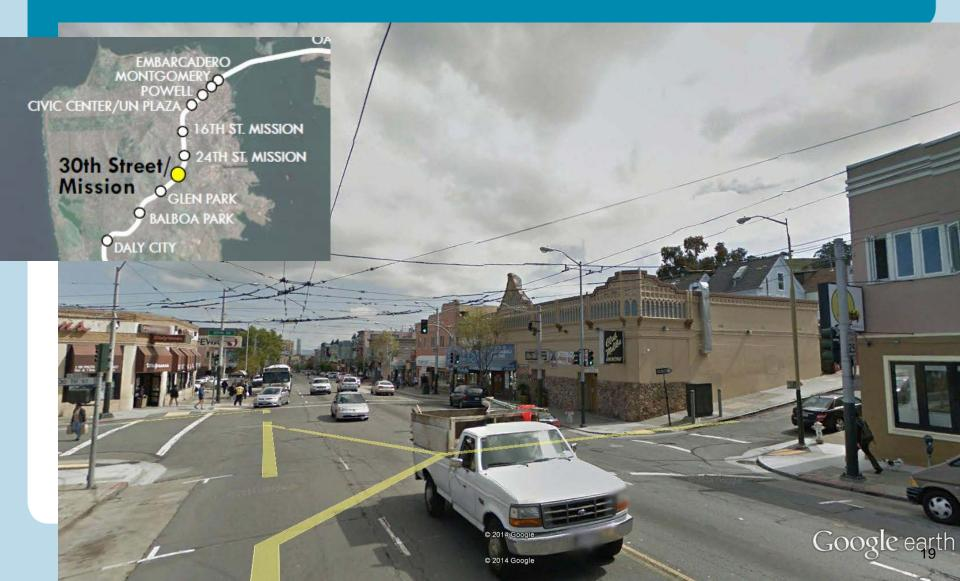







San Francisco - 30th Street






Richmond - I-80 Transfer





Oakland - Children's Hospital






Oakland - San Antonio/Brooklyn Basin





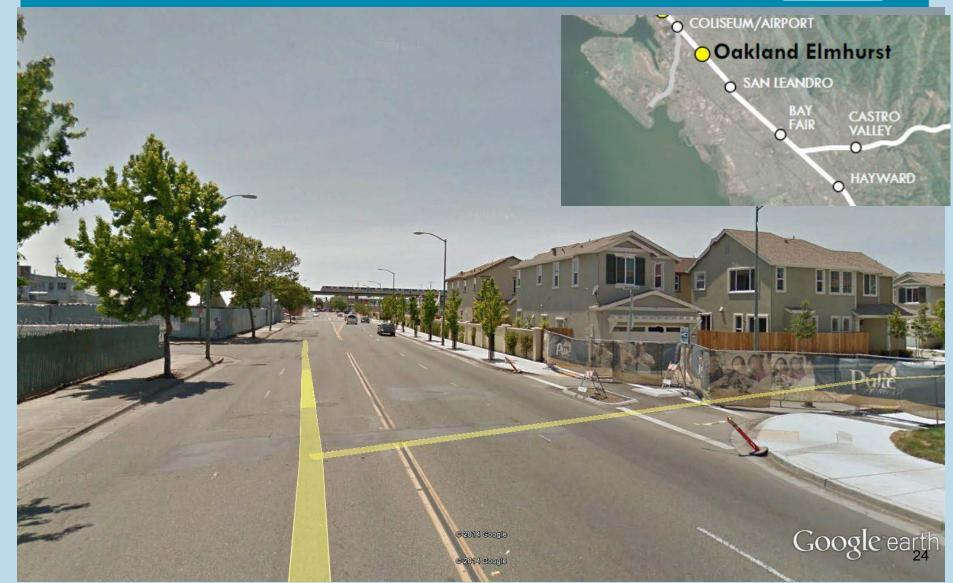
Oakland - Melrose/55th Avenue





Oakland - Elmhurst/98th Avenue





Fremont - Irvington






Next Steps

Finding the right balance





Vision Study Outreach



The Long List

Stakeholders – transit advocates, business, leaders of non-profit and EJ organizations

Public

Agency partners

The Short List + SOGR + Capacity choices
Same parties

How would you improve BART?

BART has some important decisions to make over the next few decades. The system is aging and in need of repair.

At the same time, the region is growing, and more transit capacity is needed. This exercise is designed to to help you help us set priorities for spending and revenue sources. You will see, in real time, the potential benefits and impacts of different spending decisions on the regional transit system (including BART and other modes, such as Transbay buses). You can update your priorities at any time.



Here's how to participate:

- Funding: Allocate a budget by choosing one or more of the revenue sources.
- Improvements: Review the potential projects to learn how BART could be improved over the next 40 years.
- 3. Benefits: Mix and match your improvements to see how the costs and benefits change.
- Finish: When you've selected the strategies that best match your values (and budget!), click the green "Submit" button.

This exercise should take less than 10 minutes - thank you for your input!

You can play this game any time at futurebart.org!

Select your funding sources. All assumed to remain in place for 30 years.

Funding

- ☐ BART Bond \$\$\$
- ☐ Add'l BART sales tax \$\$\$\$\$ \$\$\$\$
- Regional VLF \$
- Regional Gas Tax \$\$\$
- ☐ Higher BART Fares \$
- ☐ Bridge Tolls \$
- ☐ Parcel Tax \$\$

Total Budget

Annual Household Cost

\$0

Improvements

Costs

Fix and Modernize BART

Z

Fully fund all of BART's maintenance and repair backlog for 30 years



\$\$\$\$\$ \$\$\$\$\$ \$\$ Reset All Choices

Your Overall Benefits

Regional Economy

Compact L

Keeps BART Affordable

System Reliability

Reliability

Manages

Crowding nproves Cost-Effectiveness

Increases

Flexibility

Budget Spent

Maximum is

Submit & Go to Survey

Next Steps



Dec 4 BART Board consideration

- "The Short List" for review
- Discussion of advancement to study
- Consideration of policy work
 - Review System Expansion Policy
 - Develop Infill Station Policy

